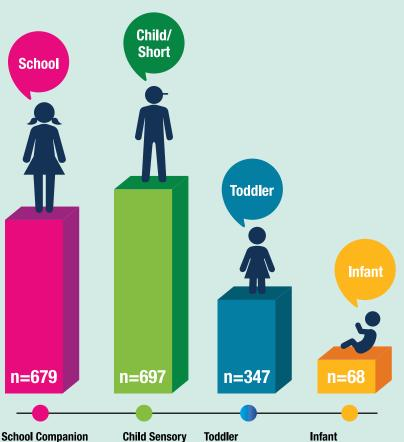
DEMOGRAPHICS





Sensory Profile™ 2 Ages 3-14:11

Child Sensory Profile™ 2 & Short Sensory Profile™ 2 Ages 3-14:11

Sensory Profile™ 2 Ages 7-35 months

Infant Sensory Profile™ 2 Ages Birth-6 months

1,791 DEMOGRAPHICALLY REPRESENTATIVE CHILDREN AGES BIRTH THROUGH 14:11



- 337 children rated on both the Child Sensory Profile™ 2 and School Companion Sensory Profile™ 2
- 898 boys and 893 girls
- 10% of standardization sample included children with vulnerable conditions, closely matching their incidence in the general population

RELIABILITY

Internal Consistency



Infant = .75 Toddler = .57-.80 Child = .60-.90 School = .81-.92 Short = .79-.93

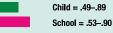
Test-Retest Reliability



Infant = .86 Toddler = .83-.92

Child = .87-.97 School = .66-.93 Short = .93-.97

Interrater Reliability

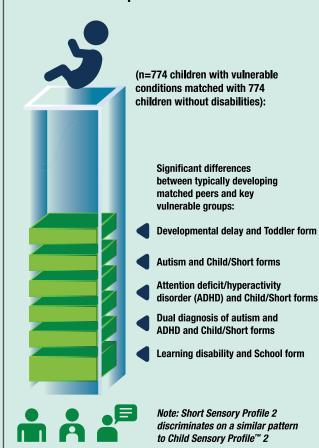


For further information including author podcasts visit PearsonAssessments.com/SensoryProfile

800.627.7271 | PearsonAssessments.com

VALIDITY

Clinical Groups



Correlation Studies with Other Measures



