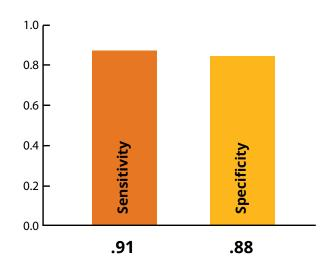


Technical Information



Evidence of Validity

Sensitivity & Specificity



Sonidos-en-palabras cut score: -1 SD (SS 85)





Correlation

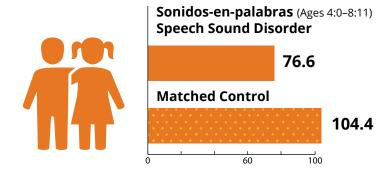
.83*

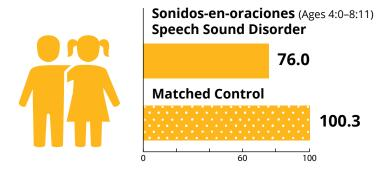


*Raw scores transformed to standard scores to calculate the correlation.

Clinical Study: Speech Sound Disorder

Mean Standard Scores of Speech Sound Disorder group and Nonclinical Sample






Differences significant at <.0



Evidence of Reliability

GFTA3 GOLDMAN-FRISTOE Spanish

Internal Consistency: Overall Sample Alphas



Sonidos-en-palabras

.90 .92

Sonidos-en-oraciones

Test Retest Stability

Sonidos-en-palabras



.93

Sonidos-en-oraciones



.85

Overall SampleOverall Sample(Ages 2:0 to 21:11)(Ages 4:0 to 21:11)

Demographic Information (860 examinees ages 5–21 in the normative sample)

Family's Country of Origin/Descent*



*The list shows countries of origin of individuals in the standardization sample. All individuals in the GFTA-3 Spanish sample were tested in the US (72.7%), Mexico (4.7%), and Puerto Rico (13.6%).

800.627.7271 | PearsonClinical.com

Parent Education

